# SONY



#### Features

#### 4K CMOS sensor for crisp image quality

# External synchronization function (FCB-ER8550)

This function synchronizes video signals from multiple video cameras to prevent image distortion that may occur when switching camera images.

#### **Super Resolution Zoom**

- FCB-ER8550/ER8530 has 30x zoom, which is achieved in conjunction with optical 20x zoom.
- Our unique "By Pixel Super Resolution technology" prevents image degradation when an image is enlarged, providing excellent images at their original resolution.

# Various video outputs from 4K to SD

# Optical image stabilizer (FCB-ES8230)

This function stabilizes the lens to reduce image degradation and capture high-quality images.

### Other Features

- Auto ICR
- Noise Reduction (NR)
- Defog (low/mid/high)
- Visibility Enhancer (VE)
- Privacy Zone Masking
- Slow AE Response

# **FCB-4K Series**

# **Colour Block Camera**



FCB-ER8550, FCB-ER8530

# Exmor R



# **FCB-ER8550** (with external synchronisation) **FCB-ER8530**

- 1/2.5-type Exmor R CMOS sensor
- Quad Full HD
- Optical Zoom 20x (Super Resolution Zoom 30x)

## FCB-ES8230 (with ND filter)

- 1.0-type Exmor R CMOS sensor
- Quad Full HD
- Optical Zoom 12x (Super Resolution Zoom 18x)

# A new 4K camera block series featuring Sony's most advanced Exmor R™ CMOS sensor.


FCB-ER8550/ER8530 is similar in size as the FCB-EV series, full HD models with 30x optical zoom, making them easily interchangeable with each other.

FCB-ER8550 has an external synchronization function that allows synchronized image capturing by multiple cameras. FCB-ES8230 has a 1.0-type sensor with a large light receiving area that can produce clear, noiseless, high-definition images and incorporates mechanical optical stabilization.

#### **Features**

#### 4K

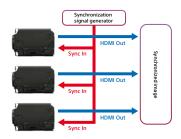
Delivers 4 times higher resolution than Full HD (1080p). Realize a high-definition (fine) image quality that allows users to see the details of images even when viewed on a large screen and realistically reproduces textures that could not be expressed with Full HD.



### External Synchronization (FCB-ER8550 only)

Prevents screen distortion when the camera image switches by synchronizing the timing of image signals including those of multiple video cameras. Also, prevents image distortion by synchronizing the timing of the image signal with other devices including LED lights.

#### Multiple camera configuration (example)

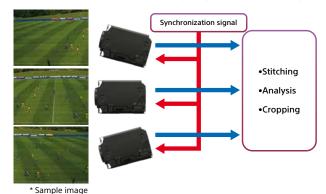


#### [Application] Example of sporting event analysis

Images captured by multiple cameras are stitched together to create an image of the overall stadium.

This configuration is optimal for tracking and taking statistics of athletes or analyzing events on the field of play.

External synchronization can prevent noise that may occur when cameras are switched to follow an object (athletes, balls, etc.)



Sporting event analysis



Sample image

\* The parts in red frames are not displayed on the actual screen.

## **Super Resolution Zoom**

Delivers excellent images while maintaining the resolution without reducing image quality when the image is expanded due to the Sony unique "Full pixel super-resolution imaging technology".

Conventional digital zoom

Super Resolution Zoom

Sample image

#### Visibility Enhancer (VE)

Depending on the imaging scene, the Visibility Enhancer function makes the darker part of a camera image brighter, and automatically correct brightness and contrast to show bright parts clearly.





Sample image

## Defog (low/mid/high) When the surrounding area of the subject is foggy and low contrast, the defog mode will reduce the effects of the fog and make the subject appear clearer. You can select from four levels:

OFF, Low, Middle and High. The effect level can be automatically adjusted according to the fog density.

ON

OFF



\*Sample image

\*Sample image

#### Noise Reduction (NR)

The NR function removes noise (both random and nonrandom) to provide clearer images.

#### **Privacy Zone masking**

Privacy Zone masking protects private objects and areas such as house windows, entrances, and exits which are within the camera's range of vision but not subject to surveillance. Privacy zone masking can be masked on the monitor to protect privacy.

- Mask can be displayed on 8 places per screen simultaneously.
- Individual on/off zone masking settings.

#### **Image Stabilizer**

Switching on the Image Stabilizer function reduces image blurring caused by, for example, vibration, which allows you to obtain images without much blurring. A correction effect is possible for a vibration frequency of around 10 Hz.

- Electronic image stabilization: FCB-ER8550/ER8530
- Optical image stabilization: FCB-ES8230 Optical image stabilization helps maintain original resolution to reduce image degradation and capture high-quality images.

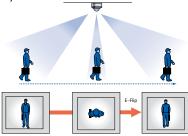
#### StableZoom™

StableZoom is a function that performs corrections in accordance with the zoom magnification by using the image stabilizer function, and zooms in an image by combining the optical zoom and electronic zoom.

#### **Picture Efect**

#### • F-FI IP

This function reverses the video output from the camera vertically and horizontally.



#### • Freeze

This function captures an image in the field memory of the camera so that this image can be output continuously.

• Black & White (Monochrome Image)

#### **Auto ICR**

Auto ICR Mode automatically switches the settings needed for attaching or removing the IR Cut Filter.

With a set level of darkness, the IR Cut Filter is automatically disabled (ICR On), and the infrared sensitivity is increased. With a set level of brightness, the IR Cut Filter is automatically enabled (ICR Off).

#### **Slow AE Response**

The slow AE Response function allows you to reduce the exposure response speed. Usually the camera is set up so that the optimum exposure can be obtained automatically within about 1 second.

#### **White Balance**

Various modes

#### Auto

This mode computes the white balance value output using colour information from the entire screen.

#### • ATW

Auto Tracing White balance

- Indoor
- Outdoor
- Outdoor Auto

This is an auto white balance mode specifically for outdoors.

### • One Push WB

The One Push White Balance mode is a fixed white balance mode that may be automatically readjusted only at the request of the user (One Push Trigger), assuming that a white subject, in correct lighting conditions, and occupying more than 1/2 of the image, is submitted to the camera.

- Manual WB
- Sodium Vapor Lamp Auto
- Sodium Vapor Lamp (Fix)
- Sodium Vapor Lamp Outdoor Auto

## Focus

#### • Auto Focus Mode

The Auto Focus (AF) function automatically adjusts the focus position to maximise the high frequency content of the picture in a center measurement area, taking into consideration the high luminance and strong contrast components.

#### Manual Focus Mode

Manual Focus has both a Standard Mode and a Variable Mode. Standard Mode focuses at a fixed rate of speed. Variable Mode has eight speed levels.

#### • One Push Trigger Mode

When a Trigger Command is sent, the lens moves to adjust the focus for the subject.

#### • Near Limit

Can be set in a range from 1000 ( $\infty$ ) to F000 (10 mm).

Spot Focus

#### **Temperature Readout**

The camera unit's internal temperature can be read from temperature sensor in stabled in the circuit board. Use it as a reference value.

#### **Custom Preset**

The camera shooting conditions can be stored and recalled. The settings are recalled when the power is turned on.

#### **Memory (Position preset)**

Using the position preset function, 16 sets of camera shooting conditions can be stored and recalled. This function allows you to achieve the desired status instantly, even without adjusting the various items each time.

#### **Title Display**

- You can set a title of up to 11 lines. One line can contain up to 20 characters.
- You can set display on/off, the horizontal position of the first character, blinking state and colour for each line.


#### ND Filter Mode (FCB-ES8230 only)

A combination of 2 optical neutral density filters can be engaged or disengaged in front of the image sensor to improve the effective range of the Iris and shutter speed, resulting in 1x (filter Off), 1/4x, 1/16x, or 1/64x.

#### CN701

Pin No.	1/0	Name	Level	
1	_	GND		
2	0	TMDS Clock —		
3	0	TMDS Clock +		
4	_	GND		
5	0	TMDS Data 0 —		
6	0	TMDS Data 0 +		
7	-	GND		
8	0	TMDS Data 1 —		
9	0	TMDS Data 1+		
10	-	GND		
11	0	TMDS Data 2 —		
12	0	TMDS Data 2 +		
13	<b>—</b>	GND		
14	0	XSDO_ACC_LED	Only FCB-ER8550	
15		EXT_SYNC	Only FCB-ER8550	
16	0	EXT_SYNC_LOCK	Only FCB-ER8550	
17	ı	Hot Plug Detect	TMDS Out : 5V DC TMDS Stop : Open or GND	
18	0	+ 5V Power		
19	ı	USB_VBUS	USB communication active:5 V DC USB communication inactive: Open or GND	
20	_	GND		
21		USB_D —		
22	1/0	USB_D +		
23	-	GND		

Pin No.	1/0	Name	Level	
24	1	VISCA_RxD	CMOS 3.1V (High : Min 2.3 [V], Low : Max 1.0 [V])	
25	0	VISCA_TxD	CMOS 3.1V (High: Min 2.7 [V], Low: Max 0.4 [V])	
26	1	RESET	Reset operation: Low (GND) Reset cancel: Open (High Impedance)	
27	- 1	DC IN	6 to 12 V DC	
28	-	DC IN	6 to 12 V DC	
29	1	DC IN	6 to 12 V DC	
30		DC IN	6 to 12 V DC	

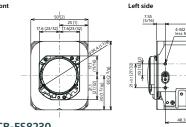


- \* It is assumed that Pin No. 18
- is used as the 5 V power supply of HDMI.

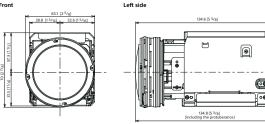
  \*When you use the USB communication, connect VBUS of the USB host to Pin No. 19.

  If you cannot prepare VBUS, connect Pin No. 18 to Pin No. 19.





#### FCB-ES8230



Units: mm (inches)

# **Specifications**

Basic Specifications		FCB-ER8550 With external synchronization	FCB-ER8530	FCB-ES8230		
Image Sensor		1/2.5-type Exmor R CMOS Sensor (8.51M pixels)  1.0-type Exmor R CMOS Sensor (20.4M pixels)				
(Number of effective pixels) Output Pixels (H × V)			HD), 1920x1080 (Full HD), 1280x720 (HD), 7	,,,,,,,,,,,,,,,,,,,,,,,,,,,,,,,,,,,,,,,		
Signal System		2160p/29.97, 2160p/25, 2160p/23.98, 1080p/59.94, 1080p/59, 1080p/29.97, 1080p/25, 1080p/23.98, 1080i/59.94, 1080i/50, 720p/59.94, 720p/59.				
Minimum Illumination		0.4 lx (Shutter Sp	0.5 lx (Shutter Speed:1/30 s)			
(50%, High Sensitivity Mode)		0.06 lx (Shutter Speed: 1/4 s or 1/3 s) 0.067 lx (Shutter Speed: 1/4 s or 1/3 s)				
Recommended Illumination SNR		100 lx to 100 000 lx 50 dB				
Gain		Auto / Manual (0 dB to 48.0 dB), 0 to 16 steps				
Shutter Speed		1/1to1/10000 s, 22 steps				
Sync System		Internal Internal				
Exposure Control		0 dB to ± 10.5 dB, 15 steps				
Backlight Compensation  Gamma		Yes Standard / Straight gamma				
Aperture Control		16 steps				
White Balance		Auto, ATW, Indoor, Outdoor, One Push WB, Manual WB, Outdoor Auto, Sodium Vapor Lamp (Fix/Auto/Outdoor Auto)				
AE (Auto Expos	sure Mode)	Full Auto, Manual, Priority mode (shutter/iris), Bright, EV Compensation				
Lens (wide to t	ele)	20x optical: f = 4.4 mm to 88.4 m		12x optical zoom, f= 9.3 mm to 111.6 mm, F2.8 to F4.5		
Zoom Mode		· ·	andard Mode / Variable Mode / Direct Mo	•		
Super Resoluti	on Zoom	QFHD:1.5x (max. 30x w		QFHD: 1.5x (max. 18x with optical zoom)		
Digital Zoom		Full HD/HD: 2.0x (max. 40 12x (240x with op		Full HD/HD: 2.0x (max. 24x with optical zoom)  12x (144x with optical zoom)		
Digital 200iii	Optical wide to Optical tele	3.0 s (Focus Tra	<u> </u>	2.6 s (Focus Tracking On)		
Zoom Movement	Optical wide to Super resolution	3.4 s		2.9 s		
Speed	zoom tele					
	Optical wide to Digital zoom tele	5.0 s	al AF, Interval AF, Zoom Trigger AF [Sensit	4.6 s		
Focusing Syste	m	Manual (Standard, Varia	ble, Direct), One Push Trigger, Near Limit	, Spot Focus, IR Correction		
Focus Moveme		∞ to Near:		∞ to Near:0.34 s		
Horizontal	(QFHD/Full HD/HD) (wide end to tele end)	Approx. 70.2° to 4.1° (Image stabilizer OFF) Approx. 60.0° to 3.5° (Image stabilizer ON)		Approx. 64.6° to 6.1° (Image stabilizer OFF) Approx. 64.5° to 6.1° (Image stabilizer ON)		
	ct Distance (wide end to tele end)	80 mm to 80	<u> </u>	80 mm to 1000 mm		
Camera Fea	· · · · · · · · · · · · · · · · · · ·					
AutoICR		Yes				
	Range (Wide-D) (Auto mode)	-				
Visibility Enhancer		Yes Vec(law (mid (hinh)				
Defog Noise Reductio	nn	Yes (low / mid / high) Yes (3D+2D / Independent setting (3D, 2D))				
Image Stabiliz			Yes			
StableZoom *1		Yes				
Digital Output		Yes				
<u> </u>	cy Zone Masking		Yes			
Motion Detecti Alarm (Auto IC		– Yes				
Slow AE Respo			Yes			
Picture Effects		Black & White (Monochrome Image)				
Picture Freeze		Yes				
Electronic-Flip (E-FLIP)		Yes				
Mirror image Slow Shutter		Yes Yes				
Temperature R	eadout	Yes				
Title Display		Yes				
Date/Time Dis	· · ·	-				
Camera Mode I		Yes (English)				
Key Switch Control Camera Operation Switch		<u>-</u>				
Interface	IOH SWILLII		<del>_</del>			
Video Output (QFHD/Full HD/SD)		Digital Y/Cb/Cr 4:2:28 bits component, R/G/B 4:4:48 bits component, similar to CEA-861-F HDMI1.4b*2				
•	·	VISCA protocol (CMOS 3.1V)				
Camera Control Interface		PTP USB 9.6 kbps, 19.2 kbps, 38.4 kbps, 115.2 kbps, Stop bit:1 bit				
General Power Require	ments		6.0 V to 12.0 V DC			
Power Requirements  Power Consumption		6.0 V to 12.0 V DC  3.0 W (When the motor operates: 4.0 W)  4.0 W (When the motor operates: 5.2				
Operating Temperature		3.0 w (when the motor operates: 4.0 w) 4.0 w (when the motor operates: 5.2 w)  -5 °C to +60 °C (23 °F to 140 °F)				
Storage Temperature		-20 °C to +60 °C (-4 °F to +140 °F)				
Operating Humidity		20% to 80% (Absolute humidity: 36 g/m³)				
Storage Humidity		20% to 95% (Absolute humidity : 36 g/m³)				
Dimensions (W	(xHxD)	50.0 × 60.0 × 93.3 mm (2		65.1×70.0×134.8 mm (2 5/8×2 7/8×5 3/8 in.)		
Mass		Approx. 275 g (10 oz.)		Approx. 520 g (18.3 oz.)		

<sup>\*1</sup> StableZoom: Stable zoom incases the magnifi cation is that combined optical zoom and digital zoom.
\*2 For supported video formats, refer to Signal System.

Distributed by

©2019 Sony Imaging Products & Solutions Inc.. Reproduction in whole or in part without written permission is prohibited. Features and specifications are subject to change without notice. The values for mass and dimensions are approximate. SONY is a registered trademark of Sony Corporation. Exmor R and StableZoom are trademarks of Sony Corporation. All other trademarks are the property of their respective owners.

Please visit Sony's professional website or contact your Sony representative for specific models

available in your region.

PHC\_13/02/2019

